PAB-BD-SHSN-06

0.6s High Speed ETC Barrier

Dashou Parking System Expert



0.6 Sec. toll gate ETC barrier **PAB-BD-SHSN-06**, adopts free-maintenance DC brushless torque motor and PWM variable frequency servo controller, super fast but smooth moving. Incredible 10 million MTBF and 100% duty cycle makes it continuously work at 7*24 hrs with long life span. Open/close time 0.6sec., Max.3m carbon fabric boom, boom direction is exchangeable. Boom can automatically reposition in case of an impact. It also can be integrated with the third party systema via TCP/IP. It is the right choice for highway toll gate ETC cashless lane. See video at <u>https://youtu.be/ufn_m6XWyLo</u>

Smartphone Control Your Barrier (Optional)

The barrier gate can be connected to your smartphone via WIFI, so you can open and close barrier gate on your smartphone. You can also program the barrier on your smartphone such as setting opening/closing time.

*Dashou App should be installed in your smartphone, and Dashou WIFI module should be installed in barrier controller.





TCP/IP RJ45 Port for Easy Integration (Optional)

The barrier provides optional TCP/IP RJ45 port, which can integrate the barrier with your own system conveniently, so you can control the barrier by your own system. You can even remotely monitor the status of barrier.

*Dashou Ethernet module should be installed in the controller, and communication protocol will be provided by Dashou

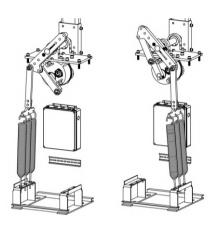




Free-maintenance DC Brushless Servo Motor 10 million cycles MTBF & 100% duty cycle

Free-maintenance DC24V brushless servo torque motor ensures 10 million cycles MTBF long life span; 100% duty cycle makes barrier continuously work at 24*7 hours; Max. 175W super low consumption makes barrier environment friendly but outputs super strong torque





Leftward


Rightward

Boom Direction Is Exchangeable Without Replacing Any Parts

In the past you have to keep stock for barriers with different boom direction as different sites may require different boom direction. But now boom arm direction can be exchanged easily at site without replacing any parts

Automatically Check Status and Report Error

Barrier system will automatically check its operation status and show errors code on its LED tube if an error occurred. This helps you quickly find out problem and find solution.





Manually Control In Case of Power Failure

If power supply is off, you can manually open/close the barrier gate by the black lever. Also boom can be manually locked in any position between horizontal and vertical by this level.

Warning: Not allowed to use the function when power on, may hurt your hand and damage the motor.




PAB-BD-SHSN-06 0.6s High Speed Barrier



Boom Swing-off Protects Boom and Vehicle

Boom will swing off 90 degree if it was hit by a vehicle, this is to protect both vehicle and boom. It is optional. You can easily add swing-off module to a barrier which is without swing-off.





Boom Auto-Reverse On Obstacle

While moving down, boom will automatically reverse immediately once it is obstructed by vehicle or pedestrian, which protects the vehicle or person. The sensitivity is adjustable.

Backup Solar Panel or Lead-acid Cell

DC motor barrier can be powered by solar panel or lead-acid cell for back up power supply. Especially solar power is environment friendly which is good for earth.



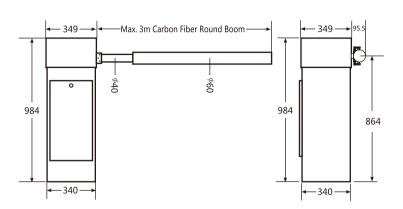
More Features

- 1.0.6 sec. opening/closing time
- 2. Quite smooth moving with Max. 3m carbon fabric boom
- 3. Variable frequency controller automatically detects and optimizes boom moving, ensures smooth moving without shake
- 4. Simplified design, easy installation and maintenance reduces your labor cost
- 5. Boom automatically open up fully in case of power failure (OptiaonI)
- 6. Boom will be automatically locked in case of power failure (Optional; Can not work together with function 5 at the same time)
- 7. Alarm when boom swing-off (Optional)
- 8. Safety of Vehicle--- Anti-hit by Loop Detector (Optional)
- 9. Safety of Vehicle--- Anti-hit by IR photocell (Optional)
- 10. Safety of Vehicle--- Anti-hit by "Opening Priority"
- 11. Closing Priority
- 12. Automatically close in given time (Programmable)
- 13. Automatically close or open by loop detector (Optional)
- 14. Heavy-duty and simple-design housing
- 15. Anti-condensation in cold climate
- 16. Transparent plastic covers on control board
- 17. Automatic repositioning of arm after an impact (Optional) In the event of a shock while the barrier is closed, the arm is disengaged then rises to a vertical position, then returns to its closed horizontal initial position. It will have to resume its normal operation without any necessary intervention.

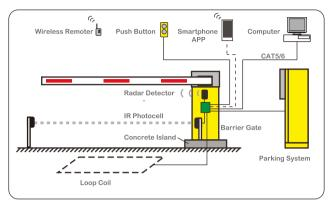




Dimension (mm)



Application



Close/open time	0.6 sec.
Boom	Max. 3 mtr. carbon fabric round boom for 0.6 sec.
Boom Direction	Leftward / rightward exchangeable
Power Supply	AC85~264V, 50/60Hz, 350W
Motor	175W DC24V brushless servo torque motor
Duty Cycle	100% duty cycle
MTBF	10 Million Cycles (Meantime Before Failure)
Controller	PWM variable frequency servo controller board
Wireless Remote	Two Remoters, distance>20m

Communication Interface	RS-485 or TCP/IP RJ45
Loop detector Input	Pulse width > 100ms
Housing Material	2mm cold-roller sheet
Housing Painting	Powder coating last 10 years
Protection Rating	IP 54
G.W / N.W	52/50KG
Package Dimension	1250×500×420mm
Dimension	984×349×340mm (H*W*D)
Operating Temperature	-40°C~75°C
Operating Humidity	10%~95%



PWM variable frequency servo controller board



Remoter: transmitter, distance>20m



240W DC24V Brushless Servo Torque Motor



Ethernet Module Make your system control our barrier



Loop Detector



Carbon Fabric Round Boom with Foam



Photocell



Swing-off Module



Alarm against Swing Off Module



Ground Induction Coil





